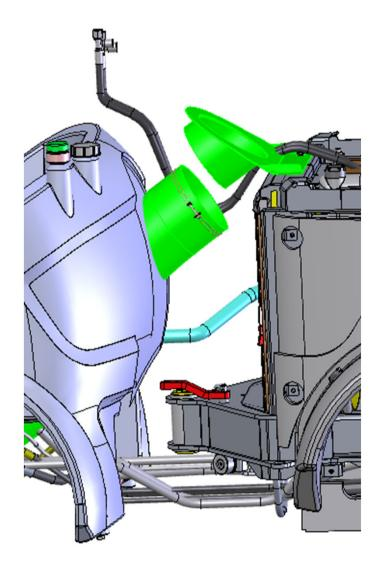


To disassemble the fresh water tank, the cab must be lifted slightly. A crane is therefore absolutely necessary.

In addition, a second person is necessary to lift out the fresh water tank.

- Lower the front device carrier.
- Remove the suction hose and suction hose attachment on the rear carriage.
- When lifting the driver's cab, pay attention to the hoses of the air conditioning unit.



00.00.0001 – DP

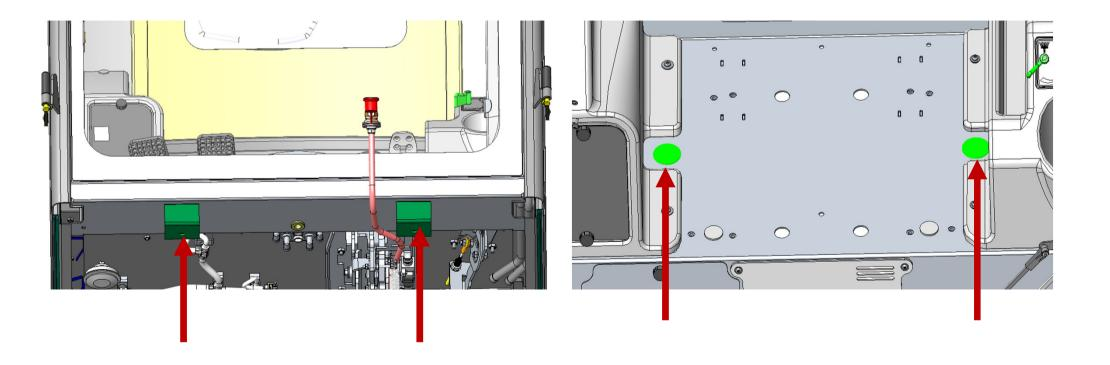


To be able to lift the cabin:

Loosen the front two screws and remove the rear two screws of the driver's cab

View from lower front

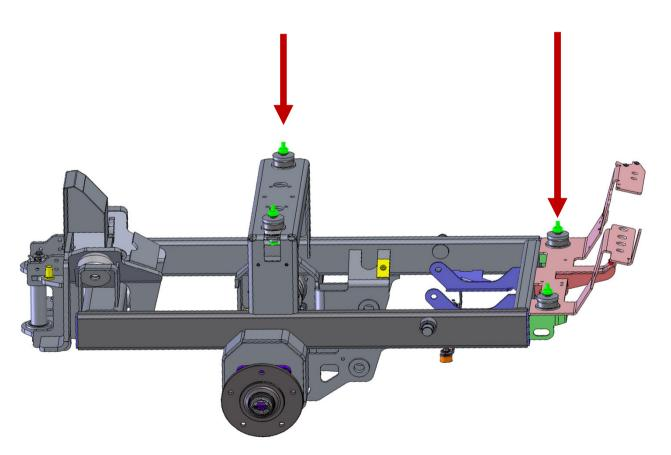
Under the driver's seat





To be able to lift the cabin:

Loosen the front two screws and remove the rear two screws of the driver's cab

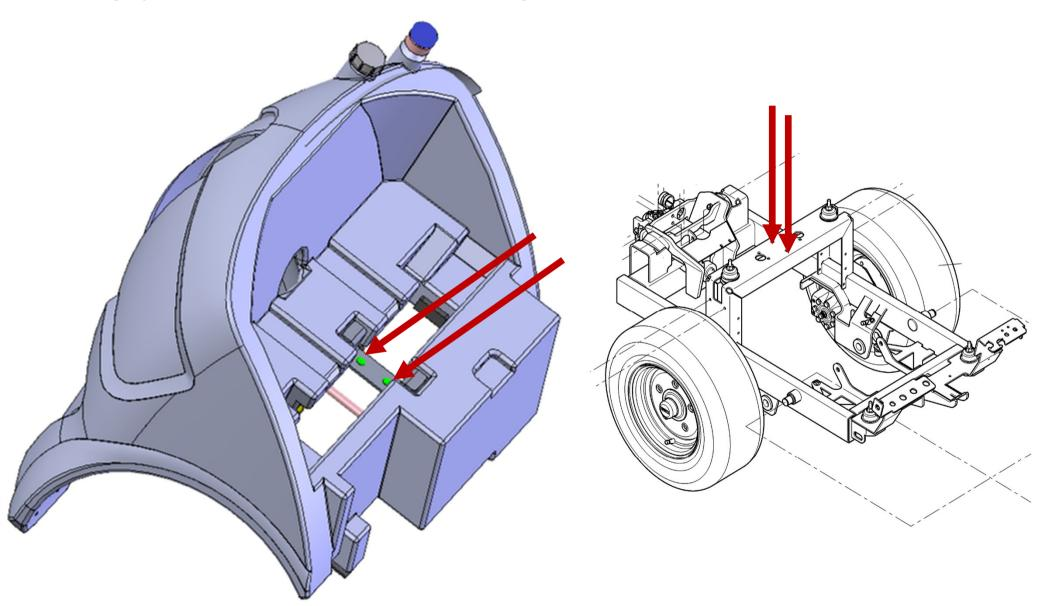




00.00.0001 - DP



With a slightly raised cab, loosen the two screws shown in green to secure the tank



00.00.0001 - DP